

Information paper

Santos Limited proposes to merge with Oil Search Limited

August 2021

TABLE OF CONTENTS					
Section	Section Topic Page				
1.0	Overview	3			
2.0	Recent Performance	5			



1.0 Transaction Overview



1.1 Transaction overview

Santos profile	Santos Limited is an Australian energy company, the country's second-largest independent oil and gas producer, and has a market capitalisation of A\$13.43 billion. Santos explores for and produces natural gas, liquefied natural gas, crude oil, condensate, naphtha and liquid petroleum gas. The Company conducts major onshore and offshore petroleum exploration and production activities in Australia and Papua New Guinea. Santos also transports crude oil by pipeline.				
Oil Search Profile	Oil Search is listed on the Australian and PNG security exchanges (ticker: OSH) and its ADRs trade on the US Over the Counter market (ticker: OISHY). a focused portfolio comprising: 29% interest in the PNG LNG Project (operated by ExxonMobil); operated oil and gas assets in PNG which contribute 20% of PNG LNG gas and produce all of PNG's oil; 51% interest in our Alaska oil assets which are the largest recent US onshore oil discovery; and 22.8% interest in Papua LNG, a brownfield LNG growth opportunity.				
Merger Proposal	 Santos submitted a confidential, non-binding indicative all-scrip merger proposal to the Oil Search Ltd (OSH)Board on 25 June 2021. On 9 July 2021, OSH responded to Santos saying the terms of any such combination need to be fair for OSH shareholders and those in Santos' original proposal were demonstrably not. OSH communicated to Santos that it is open to receiving a revised proposal which more appropriately reflects the value which OSH would bring to any combined entity. On 2 August OSH received an improved, non-binding and indicative merger proposal from Santos. The terms are outline below The OSH Board has considered the Revised Proposal and has determined to grant due diligence access to Santos, subject to the parties entering into an acceptable confidentiality agreement. It is expected that due diligence will take approximately 4 weeks. OSH will also undertake due diligence on Santos during this period. It is a requirement of Santos' Revised Proposal that the mutual due diligence be conducted on an exclusive basis. On 6 August, OSH announced that OSH and Santos have now agreed confidentiality arrangements and commenced a mutual due diligence process, which is expected to take approximately 4 weeks. That mutual due diligence will be on an exclusive basis during that period. 				
Merger Proposal Terms	 25 Jun- Original Non-Binding Indicative Merger Proposal Terms Scheme of Arrangements Under which OSH would receive; 0.589 new Santos shares for each OSH share held, following approval of the Scheme, OSH shareholders would own 37% of the merged group & Santos shareholders would own 63%. The ownership ratio implied a transaction price of A\$4.25 per OSH share, representing a 12.3% premium to OSH's closing price on 24 June 2021 of A\$3.78. 2 Aug- Improved Non-Binding Indicative Merger Proposal Terms Scheme of Arrangements Under which OSH would receive; 0.6275 new Santos shares for each OSH share held, following approval of the Scheme, OSH shareholders would own 63%. 				



2.0 Recent Performance

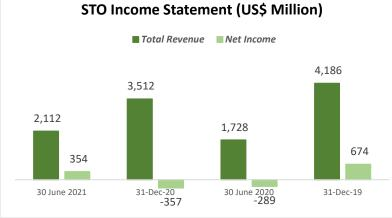


2.1 Overview: Santos Limited Financial Summary

Last Price: A\$6.16	52 Week High: A\$8.78	Avg (52 Weeks) Daily Vol : \$46.4m	12 month Capital Gain: -22.6%	Trailing P/E Ratio: n/a
Market Cap: A\$12.8 bn	52 Week Low: A\$2.71	Total Return: -21.1%	12 month Dividend Yield: 1.5%	Return on Equity: -4.8%

Santos 2Q21 Update

For the six months ended 30 June 2021, Santos Ltd revenues increased 22% to \$2.11B. Net income totaled \$354M vs. a loss of \$289M. Revenues reflect Operating Segment -Northern Australia & Timor-Leste increase from \$146M to\$383M, Oil Equivalent Production (Units/day) - increase of 23% to 258K barrels per day. Net Income reflects Exploration Costs PNG decrease from \$5M to \$0K.



Gross Margin MRQ	29.78%
Operating Margin MRQ	22.68%
Net Profit Margin MRQ	16.76%

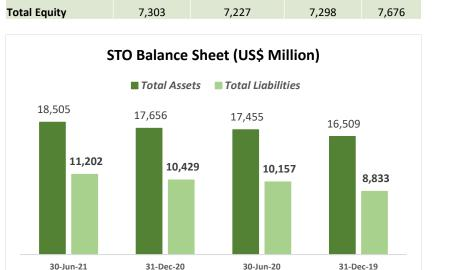
US\$ million	30-Jun-21	31-Dec-20	30-Jun-19	31-Dec-19
Total Revenue	2,112	3,512	1,728	4,186
Gross Profit	629	870	484	1,472
Operating Income	479	-306	-391	1,018
Net Income	354	-357	-289	674

MRQ= most recent quarter

	Current Ratio MRQ	Current Ratio MRQ			
t Income	Total Debt to Equity	Total Debt to Equity MRQ			
4.186	US\$ million	30-Jun-21	31-Dec-20		
1,100	Total Assets	18,505	17,656		

Total Liabilities

Quick Ratio MRQ



10,429

11,202

1.99

2.16 71.48%

30-Jun-20

17,455

10,157

31-Dec-19

16,509

8,833

6

2.2 **Overview: Oil Search Limited Financial Summary**

Last Price: A\$3.70	52 Week High: A\$4.57	Avg (52 Weeks) Daily Vol : \$31.1m	12 month Capital Gain: 18.0%	P/E Ratio: n/a
Market Cap: A\$7.7bn	52 Week Low: A\$2.52	Total Return: 18.0%	12 month Dividend Yield: n/a	Return on Equity: 6.0%

Oil Search Ltd 2Q20 Financial Summary

For the fiscal year ended 31 December 2020, Oil Search Ltd revenues decreased 32% to \$1.07B. Net loss totaled \$320.7M vs. income of \$312.4M. Revenues reflect Oil Equivalent Production (Units/day), a decrease of 68% to 79K barrels per day. Net loss reflects Exploration and Development Costs - PNG increase from \$24.4M to \$65.2M, Exploration costs expenses increase from \$47.3M to \$103.3M.

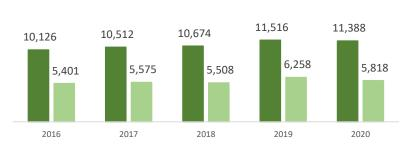


Gross Margin	22.4%
Operating Margin	-34.0%
Net Profit Margin	-29.9%

US\$ million	2017	2018	2019	2020
Total Revenue	1,446	1,536	1,585	1,074
Gross Profit	675	821	887	240
Operating Income	441	507	449	- 366
Net Income	302	341	312	- 321

Quick Ratio	0.76
Current Ratio	0.18
Total Debt to Equity	59.4%

US\$ million	2017	2018	2019	2020
Total Assets	10,512	10,674	11,516	11,388
Total Liabilities	5,575	5,508	6,258	5,818
Total Equity	4,938	5,166	5,258	5,570



OSH Balance Sheet (US\$ Million)

Total Assets Total Liabilities

Disclaimer

This Research comprises general market information and does not take account of your objectives, financial situation or needs. Before acting on this general advice, you should consider the appropriateness of the advice having regard to your situation. We recommend you obtain financial, legal and taxation advice before making any financial investment decision. This information has been prepared for the use of the clients of the BSP Capital Limited (BSPCL) and must not be copied, either in whole or in part, or distributed to any other person. If you are not the intended recipient, you must not use or disclose this research in any way. If you received it in error, please tell us immediately by return e-mail and delete the document. We do not guarantee the integrity of any e-mails or attached files and are not responsible for any changes made to them by any other person. Nothing in this report shall be construed as a solicitation to buy or sell any security or product, or to engage in or refrain from engaging in any transaction. This report is based on information obtained from sources believed to be reliable, but BSPCL does not make any representation or warranty that it is accurate, complete or up to date. We accept no obligation to correct or update the information or opinions in it. Opinions expressed are subject to change without notice. The BSPCL accepts no liability whatsoever for any direct, indirect, consequential or other loss arising from any use of this research and/or further communication in relation to this research. BSP Capital Limited produces a variety of research products, recommendations contained in one type of research product may differ from recommendations contained in other types of research. BSPCL has established and implemented a conflicts policy at group level, which may be revised and updated from time to time, pursuant to regulatory requirements; which sets out how we must seek to identify and manage all material conflicts of interest. BSP Capital Limited, its officers and employees may have conflicting roles in the financial products referred to in this research and, as such, may effect transactions which are not consistent with the recommendations (if any) in this research. BSP Capital Limited may receive fees, brokerage or commissions for acting in those capacities and the reader should assume that this is the case. BSP Capital Limited employees or officers may provide oral or written opinions to its clients which are contrary to the opinions expressed in this report.

